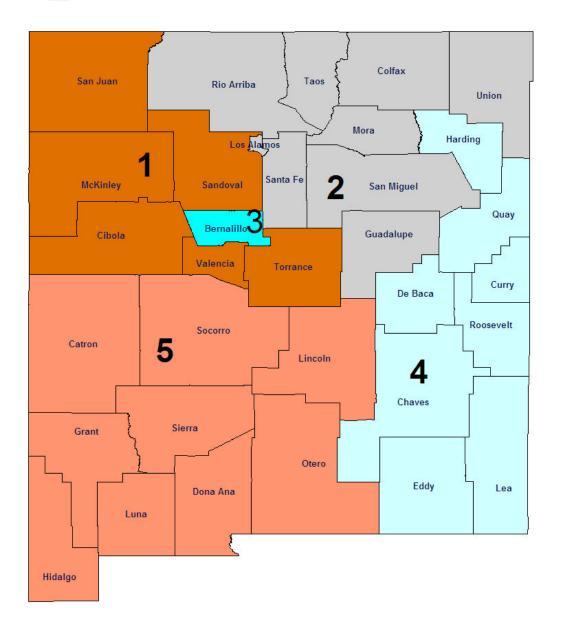


Protective Services County Profiles



Protective Services Director's Office (505) 827-8400 www.cyfd.org

Angela Adams, Director Maryellen Bearzi Administrative Deputy Director

Francine Anaya, Clinical Deputy Director (505) 758-8871

Region 1

David Montoya	(505) 867-2373
Region 2	
Linda McNall	(505) 827-7450
Region 4	
Don Holden	(505) 356-6688
Region 5	
Nick Dagones	(505) 524-6400

Romaine Serna, Clinical Deputy Director (505) 841-7800

Region 3

Lisa Madrid-Schleicher (505) 841-8400



BERNALILLO EAST COUNTY (REGION 3)

According to the US Census in 2005 Bernalillo County attained an overall population of 592,570 or 31.95% of the state's total population. There were 144,124 children in the county in 2005; this represents 28.16% of the state's total children under 18. While accounting for 28.16% of the state's total children under 18, Bernalillo East County had 12.1% of the state's total children in care as of March 31, 2007.

Race and Ethnicity of Total Population					
	Bernalillo	New Mexico			
Total Population	592,570	1,854,938			
White	72.5%	66.8%			
Black	2.8%	1.9%			
American Indian or Alaskan Native	4.3%	9.5%			
Asian	2.0%	1.1%			
Native Hawaiian or Other Pacific Islander	20.0%	0.1%			
Some other Race	14.9%	17.0%			
Hispanic or Latino	44.3%	42.1%			
Under 18 yrs	144,124	511,768			
% of Families Living under the poverty Level	10.0%	14.5%			

Children In Care End 03/31	/07 Bernalillo Eas	st County
HISPANIC	Yes	No
Percentage	47%	45%
RACE	Tota	al %
American Indian or Alaskan Native	28	9.5%
American Indian, Asian	1	0.3%
American Indian, Black	2	0.7%
American Indian, White	15	5.1%
Asian	1	0.3%
Asian, Black	3	1.0%
Black or African American	34	11.5%
Black, Pacific Islander	1	0.3%
Black, White	10	3.4%
Unable to Determine	4	1.4%
White	196	66.4%
Total	295	

PROTECTIVE SERVICES REPORTS AND INVESTIGATIONS - QUARTER 1: JANUARY - MARCH 2007

				Investigations					
County	Accepted Reports	Substa	ntiated	Unsubstanti- ated		Total Invest.	County % of State Total Investigations	Number of Children Victims	Victim Rate per 1,000 children
Bernalillo East	1,233	91	16.5%	459	83.5%	550	14.16%	303	2.1
Region Total	1,233	202	19.6%	830	80.4%	1,032	26.58%	303	2.1
State Total	4,222	1,027	26.4%	2,856	73.6%	3,883	100%	1,555	3.0

Note: Not all "accepted reports" result in investigations completed during the period under review.

CPS ALLEGATION TYPES OF CHILD MALTREATMENT - QUARTER 1: JANUARY - MARCH 2007

	Physical Abuse				Sexual Abuse			Physical Neglect			Totals									
County	Total	Subst	tantiated	Unsub	stantiated	Total	Sub	stantiated		ubstanti- ated	Total	Subst	antiated	Unsubs	tantiated	Total	Substa	antiated	Unsubst	antiated
Bernalillo East	401	35	8.7%	366	91.3%	50	2	4.0%	48	96.0%	912	182	20.0%	730	80.0%	1,363	219	16.1%	1,144	83.9%
Region Totals	781	99	12.7%	682	87.3%	105	7	6.7%	98	93.3%	1,756	365	20.8%	1,391	79.2%	2,642	471	17.8%	2,171	82.2%
State Totals	2,741	527	19.2%	2,214	80.8%	378	63	16.7%	315	83.3%	7,275	1,936	26.6%	5,339	73.4%	10,394	2,526	24.3%	7,868	75.7%

Note: In every investigation there may be multiple allegations of maltreatment for one or more children. In counties with small populations, very small numbers in any category may render suspect any data collected during the period under review.

(REGION 3) BERNALILLO EAST COUNTY

PERMANENCY PLAN GOALS OF CHILDREN IN CUSTODY BERNALILLO EAST COUNTY AS OF MARCH 31, 2006

No Plan

2%

Placed With A

Fit and Living Relative 4% Planned

Permanent

Living

Arrangement

8%

Permanent

Guardianship

1%

Reunification

40%

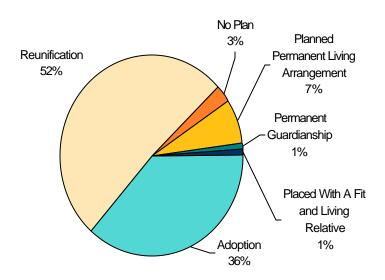
Reports Without Pending Less Than An Investiga-Pending Over 30 Days 30 Days tion After 30 days **Priority Levels Baseline Baseline** 02/07 03/07 02/07 03/07 03/07 02/07 03/07 11/04 11/04 Total Total Total Total Е Total **P1 P2** Total Countv Bernalillo 0 0 458 144 225 159 178 210 183 25 41 East Region Total State 11 10 4.917 1.690 1.779 340 1.296 1.420 170 1.267 1.319 Total

PENDING INVESTIGATIONS : MARCH 2007

PERMANENCY PLAN GOALS OF CHILDREN IN CUSTODY NEW MEXICO AS OF MARCH 31, 2006

Adoption

45%



HOW ARE WE DOING? By comparing "total Investigations " for the quarter with "accepted reports" for the quarter, you can get a **sense** of work flow. To get a further sense of work flow, also look at the cases in "pending over 30 days" and case weight information.

POINT IN TIME MEASURES: MARCH 31, 2007

County Bernalillo East	Number	% of State Total
NUMBER OF CHILDREN IN CARE	295	12.1%
NUMBER OF FOSTER CARE PROVIDERS	201	21.1%
NUMBER OF CHILDREN WITH A PLAN OF ADOPTION	136	15.5%
Permanent Plan Living Arrangement	23	14.0%

BERNALILLO EAST COUNTY (REGION 3)

RECURRENCE OF SUBSTANTIATED MALTREATMENT WITHIN 6 MONTHS OF A PREVIOUSLY SUBSTANTIATED REPORT OF MALTREATMENT

County Bernalillo East		Total # of Maltreatment Victims	# With Recurrence	% With Recurrence
1st C	Qtr 2007	131	7	5.3%
Regi	ion Total	208	13	6.3%
State	e Total	1279	124	9.7%

 Round 1
 Federal National Standard = No more than 6.1%

 New Mexico
 SFY 07 Standard = No more than 7.5%

 New Mexico
 SFY 08 Standard = No more than 7.0%

July 1 through June 30 of the following year

CHILDREN MALTREATED IN FOSTER CARE (PERFORMANCE OVER 12 MONTHS)

County Bernalillo East	Total # of Chil- dren in Care	# Maltreated	% of Maltreated in Foster Care	
1st Qtr 2007	516	2	0.39%	
Region Total	951	3	0.32%	
State Total	4746	36	0.76%	

Round 1 Federal National Standard = No more than 0.57% New Mexico SFY07 State Standard = No more than 0.90%

New Mexico SFY08 State Standard = No more than 0.57%

CHILDREN REUNIFIED IN LESS THAN TWELVE MONTHS OF ENTRY INTO CARE

County Bernalillo East	Total # Reunified	# Reunified less than 12 Months	% Reunified less than 12 mos
1st Qtr 2007	44	41	93.2%
Region Total	84	81	96.4%
State Total	299	264	88.3%

Round 1 Federal National Standard = At or above 76.2% New Mexico SFY 07 State Standard = At or above 76.2%

New Mexico SFY 08 State Standard = At or above 85.0%

CHILDREN REENTERING CARE WITHIN TWELVE MONTHS OF A PRIOR EPISODE

Note: SFY = State Fiscal Year. In New Mexico the State Fiscal year is

County Bernalillo East	Total Entering Care #	# Reentering Within 12 Months	% Reentering Within 12 Months
1st Qtr 2007	74	3	4.1%
Region Total	138	6	4.3%
State Total	635	85	13.4%

 Round 1
 Federal National Standard = No More than 8.6%

 New Mexico
 SFY 07 Standard = No Standard

 New Mexico
 SFY 08 Standard = No Standard

(REGION 3) BERNALILLO EAST COUNTY

CHILDREN WITH A FINALIZED ADOPTION WITHIN 24 MONTHS OF ENTRY INTO CARE

County Bernalillo East	Total # Adopted	# <24 mos.	%<24 mos.
1st Qtr 2007	4	0	0.0%
Region Total	14	5	35.7%
State Total	67	31	46.3%

 Round 1
 Federal National Standard = at least 32.0%

 New Mexico
 SFY 07 Standard = At least 35.0%

 New Mexico
 SFY 08 Standard = At least 34.0%



Not Achieved Total ADOPTION MEASURES NOT ACHIEVED as % of Total Cases Cases Bernalillo 0 444 0.00% **Region Total** 0 444 0.00% State Total* 109 2112 5.16%

Adoption And Adolescent Resource Team -1st Quarter 2007

Note that "Out of State" total cases = 2, with zero in "Not Achieved" category.

ADOPTION AND ADOLESCENT RESOURCE TEAM -1ST QUARTER 2007

	INDEPENDENT LIVING MEASURES NOT ACHIEVED	Total Cases	Not Achieved as % of Total Cases
Bernalillo	7	122	5.74%
Region Total	7	122	5.74%
State Total	66	836	7.89%

TARGETED CASE MANAGEMENT - QUALIFYING CASES FOR MEDICAID REIMBURSEMENT MARCH 2007

County	% of Qualifying Cases for Reimbursement	# Cases with Diagnosis "none"	% Cases with Diagnosis "none"	Total All Cases
Bernalillo East	90.35%	44	20.09%	219
Region Total	92.24%	104	24.76%	420
State Total	91.95%	647	34.58%	1871

BERNALILLO EAST COUNTY (REGION 3)

Protective Services Permanency Worker Case Weight Report*	
---	--

		SM09	904 March 2007		
County	County Current COM		Number of Per- manency Worker Positions 12/06	Number of Permanency Worker Positions Including New Positions As of 03/07	Number of Children per Permanency Worker As of 03/07
CI	NLA Recommende	ed Permanency W	lorker-To - Child	Ratio	12-15
Bernalillo East	Brenna Dotson	280	19	19	14.7
Region Total		497	37	37	13.4
State Total		2570	129.5	138	18.6

Source: SM0904 March 2007 monthly report

• Includes FTE positions responsible for Permanency Planning

• The number of children in care includes 170 children with "No Plan."

Protective Services Investigation Worker Case Weight Report*

		# of Investig Work Positie	ation	Acce	PS pted Rep	As of 12/3 orts	% of Dec	Increase/ rease in tigations		Investigation Investigation	-	r	Two Ye Averag Investiga Worker Cas Annual/Mo	ge ition seload
County	Current COM	CY05	CY06	CY04	CY05	CY06	CY04/ CY05	CY05/ CY06	CY05 Avg per Yr CY05 Ave Invest./ Mo Yr CY06 Ave Avg per Yr		C.YU5/C.YU6			
		C	CWLA Re	commende	ed Investi	gation Wo	orker-To	- Child Rat	io	12				
Bernalillo	Lisa Madrid- Schleicher	38.0	39.0	5,631	5,048	4,407	-10.4%	-12.7%	132.8	11.1	113.0	9.4	122.9	10.2
Region Totals		38.0	39.0	5,631	5,048	4,407	-10.4%	-12.7%	132.8	11.1	113.0	9.4	122.9	10.2
Totals/Avgs		122.0	133.0	18,655	17,550	15,678	-5.9%	-10.7%	143.9	12.0	117.9	9.8	130.9	10.9

Note: That the Investigation worker case weight report is updated annually at the end of each calendar year.

County	Pre Adopt	Foster Care	Independent Living	Institutional Care	IV E Guardi- anship/Tribal	Residential Treatment Care	Treatment Foster Care	Total in Care
Bernalillo	73	282	39	6	0	7	91	498
Region Totals	73	282	39	6	0	7	91	498
State Totals	205	1515	214	106	194	62	300	2596

Children in Care As of March 31, 2007 with a Current Placement

Pre-Adoption:

Children who are in an Adoptive family home and have an adoptive agreement signed and in effect.

- Foster Care:

Children who are in the custody of the State and reside in an out of home setting. Foster Care may include Family Foster Care, Specialized Foster Care, Emergency Foster Care and Relative Home placements.

Independent Living:

Youth living independently and not residing in a traditional Foster Care placement. These children have a service type of maintenance, and can range from age 16-21. Institutional Care

Institutional Care may include Crisis Shelter, Emergency Shelter and Group Home placements.

- Title IV-E Guardianships:

These children were part of the federally sponsored IV-E demonstration project. On-going Support provided by State General Fund resources. - Title IV-E Tribal:

For Native American children being served by their tribes. The tribes have joint power of agreements with the State. They receive foster care payment.

- Residential Treatment Care

Residential Treatment Care may include RTC JHACO Accredited and Non-Accredited placements.

- Treatment Foster Care

Treatment Foster Care serves those children in need of a high level of care to address behavioral health needs.

Provider Payments - 1st Quarter 2007

County	Adoption Pmt	Foster Care Pmt	Independent Living Pmt	Institutional Care Pmt	IV E Guardi- anship/Tribal	Residential Treatment Pmt	Treatment Foster Care Pmt	County Total	Quarterly Total Incidental pay- ments
Bernalillo	\$994,938.41	\$621,129.12	\$71,165.38	\$9,351.74	\$35,229.00	\$10,623.06	\$229,106.94	\$1,971,543.65	\$401,181.37
Region Total	\$994,938.41	\$621,129.12	\$71,165.38	\$9,351.74	\$35,229.00	\$10,623.06	\$229,106.94	\$1,971,543.65	\$401,181.37
State Total	\$4,687,485.34	\$2,220,663.67	\$316,146.71	\$97,727.71	\$291,264.16	\$21,878.62	\$516,073.33	\$8,151,239.54	\$1,204,077.71

Note: Adoption Payment include both pre-adoption and post adoption.

BERNALILLO WEST COUNTY (REGION 3)

According to the US Census in 2005 Bernalillo County attained an overall population of 592,570 or 31.95% of the state's total population. There were 144,124 children in the county in 2005; this represents 28.16% of the state's total children under 18. While accounting for 28.16% of the state's total children under 18, Bernalillo County had 8.9% of the state's total children in care as of March 31, 2007.

Race and Ethnicity of Total	Population		Children In Care End 03/31/07 B
	Bernalillo	New Mexico	HISPANIC
Total Population	592,570		Percentage
I	,	<u> </u>	RACE
White	72.5%	<u>-</u>	American Indian or Alaskan Native
Black	2.8%	1.9%	American Indian, Black
American Indian or Alaskan Native	4.3%	9.5%	American Indian, White
Asian	2.0%	1.1%	Black or African American
Native Hawaiian or Other Pacific Islander	20.0%	0.1%	Black, White
Some other Race	14.9%	17.0%	Unable to Determine
Hispanic or Latino	44.3%	42.1%	White
Under 18 yrs	144,124	511,768	Total
% of Families Living under the poverty Level	10.0%	14.5%	

PROTECTIVE SERVICES REPORTS AND INVESTIGATIONS - QUARTER 1: JANUARY - MARCH 2007

		Investigations													
County	Accepted Reports	Substa	ntiated	Unsub ate		Total Invest.	County % of State Total Investigations	Number of Children Victims	Victim Rate per 1,000 children						
Bernalillo West	1,233	111	23.0%	371	77.0%	482	12.41%	303	2.1						
Region Total	1,233	202	19.6%	830	80.4%	1,032	26.58%	303	2.1						
State Total	4,222	1,027	26.4%	2,856	73.6%	3,883	100%	1,555	3.0						

Note: Not all "accepted reports" result in investigations completed during the period under review.

CPS ALLEGATION TYPES OF CHILD MALTREATMENT - QUARTER 1: JANUARY - MARCH 2007

	Physical Abuse Sexual Abuse						Physical Neglect					Totals								
County	Total	Subs	tantiated	Unsub	stantiated	Total	Sub	stantiated		ubstanti- ated	Total	Subst	antiated	Unsubs	tantiated	Total	Substa	antiated	Unsubs	tantiated
Bernalillo West	380	64	16.8%	316	83.2%	55	5	9.1%	50	90.9%	844	183	21.7%	661	78.3%	1,279	252	19.7%	1,027	80.3%
Region Totals	781	99	12.7%	682	87.3%	105	7	6.7%	98	93.3%	1,756	365	20.8%	1,391	79.2%	2,642	471	17.8%	2,171	82.2%
State Totals	2,741	527	19.2%	2,214	80.8%	378	63	16.7%	315	83.3%	7,275	1,936	26.6%	5,339	73.4%	10,394	2,526	24.3%	7,868	75.7%

Note: In every investigation there may be multiple allegations of maltreatment for one or more children. In counties with small populations, very small numbers in any category may render suspect any data collected during the period under review.

Bernalillo West County

Total 5

3

12

10

2

1

184

217

No

31%

2.3%

1.4%

5.5%

4.6%

0.9%

0.5%

84.8%

Yes

37%

(REGION 3) BERNALILLO WEST COUNTY

PERMANENCY PLAN GOALS OF CHILDREN IN CUSTODY

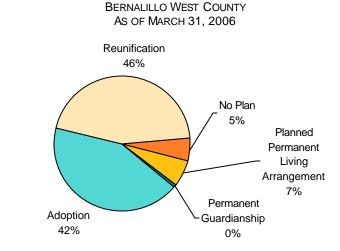
	. 0			Pend	ing Ove	r 30 Da	ys		Pending Less Than 30 Days			
County	02/07	03/07	Baseline 11/04 Total	02/07 Total	03/07 Total	<u>Prio</u> E	rity Le 03/07 P1		Baseline 11/04 Total	02/07 Total	03/07 Total	
Bernalillo West	1	1	910	307	369	27	72	270	162	212	229	
Region Total	1	1	1368	451	594	52	113	429	340	422	412	
State Total	11	10	4,917	1,690	1,779	170	340	1,267	1,296	1,420	1,319	

PENDING INVESTIGATIONS : MARCH 2007

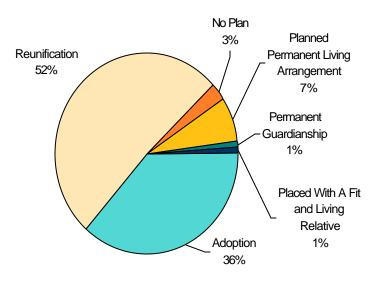
HOW ARE WE DOING? By comparing "total Investigations " for the quarter with "accepted reports" for the quarter, you can get a **sense** of work flow. To get a further sense of work flow, also look at the cases in "pending over 30 days" and case weight information.

POINT IN TIME MEASURES: MARCH 31, 2007

County Bernalillo West	Number	% of State Total
NUMBER OF CHILDREN IN CARE	217	8.7%
NUMBER OF FOSTER CARE PROVIDERS	201	21.1%
NUMBER OF CHILDREN WITH A PLAN OF ADOPTION	95	10.8%
Permanent Plan Living Arrangement	14	8.5%



PERMANENCY PLAN GOALS OF CHILDREN IN CUSTODY NEW MEXICO AS OF MARCH 31, 2006



BERNALILLO WEST COUNTY (REGION 3)

RECURRENCE OF SUBSTANTIATED MALTREATMENT WITHIN 6 MONTHS OF A PREVIOUSLY SUBSTANTIATED REPORT OF MALTREATMENT

County Bernalillo West	Total # of Maltreatment Victims	# With Recurrence	% With Recurrence
1st Qtr 2007	77	6	7.8%
Region Total	208	13	6.3%
State Total	1279	124	9.7%

 Round 1
 Federal National Standard = No more than 6.1%

 New Mexico
 SFY 07 Standard = No more than 7.5%

 New Mexico
 SFY 08 Standard = No more than 7.0%

July 1 through June 30 of the following year

Note: SFY = State Fiscal Year. In New Mexico the State Fiscal year is

CHILDREN MALTREATED IN FOSTER CARE (PERFORMANCE OVER 12 MONTHS)

County Bernalillo West	Total # of Chil- dren in Care	# Maltreated	% of Maltreated in Foster Care	
1st Qtr 2007	435	1	0.23%	
Region Total	951	3	0.32%	
State Total	4746	36	0.76%	

Round 1 Federal National Standard = No more than 0.57% New Mexico SFY07 State Standard = No more than 0.90%

New Mexico SFY08 State Standard = No more than 0.57%

.

New Mexico SF100 State Standard = No more

CHILDREN REUNIFIED IN LESS THAN TWELVE MONTHS OF ENTRY INTO CARE

County Bernalillo West	Total # Reunified	# Reunified less than 12 mos	% Reunified less than 12 mos
1st Qtr 2007	40	40	100.0%
Region Total	84	81	96.4%
State Total	299	264	88.3%

Round 1Federal National Standard = At or above 76.2%New MexicoSFY 07 State Standard = At or above 76.2%

New Mexico SFY 08 State Standard = At or above 85.0%

CHILDREN REENTERING CARE WITHIN TWELVE MONTHS OF A PRIOR EPISODE

County Bernalillo West	Total Entering Care #	# Reentering Within 12 Months	% Reentering Within 12 Months
1st Qtr 2007	64	3	4.7%
Region Total	138	6	4.3%
State Total	635	85	13.4%

 Round 1
 Federal National Standard = No More than 8.6%

 New Mexico
 SFY 07 Standard = No Standard

 New Mexico
 SFY 08 Standard = No Standard

County Bernalillo West	Total # Adopted	# <24 mos.	%<24 mos.						
1st Qtr 2007	10	5	50.0%						
Region Total	14	5	35.7%						
State Total	67	31	46.3%						

CHILDREN WITH A FINALIZED ADOPTION WITHIN 24 MONTHS OF ENTRY INTO CARE

 Round 1
 Federal National Standard = at least 32.0%

 New Mexico
 SFY 07 Standard = At least 35.0%

 New Mexico
 SEX 08 Standard = At least 34.0%

New Mexico SFY 08 Standard = At least 34.0%

101.001	\bigcirc \blacksquare
7	-

Not Achieved Total ADOPTION MEASURES NOT ACHIEVED as % of Total Cases Cases Bernalillo 0 0.00% 444 **Region Total** 0 444 0.00% State Total* 109 2112 5.16%

Adoption And Adolescent Resource Team -1st Quarter 2007

Note that "Out of State" total cases = 2, with zero in "Not Achieved" category.

ADOPTION AND ADOLESCENT RESOURCE TEAM -1ST QUARTER 2007

	INDEPENDENT LIVING MEASURES NOT ACHIEVED	Total Cases	Not Achieved as % of Total Cases	
Bernalillo	7	122	5.74%	
Region Total	7	122	5.74%	
State Total	66	836	7.89%	

TARGETED CASE MANAGEMENT - QUALIFYING CASES FOR MEDICAID REIMBURSEMENT MARCH 2007

County	% of Qualifying Cases for Reimbursement	# Cases with Diagnosis "none"	% Cases with Diagnosis "none"	Total All Cases
Bernalillo West	91.78%	57	34.34%	166
Region Total	92.24%	104	24.76%	420
State Total	91.95%	647	34.58%	1871

BERNALILLO WEST COUNTY (REGION 3)

SM0904 March 2007								
County			Number of Number of Per- Children in manency Custody Worker As of 03/31/07 Positions 12/06		Number of Children per Permanency Worker As of 03/07			
CI	VLA Recommende	d Permanency W	orker-To - Child	Ratio	12-15			
Bernalillo West	Angelina Unale- Hale	217	18	18	12.1			
Region Total		497	37	37	13.4			
State Total		2570	129.5	138	18.6			

Source: SM0904 March 2007 monthly report

Includes FTE positions responsible for Permanency Planning

• The number of children in care includes 170 children with "No Plan."

Protective Services Investigation Worker Case Weight Report*

		# of Investig Work Positie	ation	Acce	PS pted Rep	As of 12/3 orts	% of Dec	Increase/ rease in tigations		Investigations per PS Investigation Worker			Two Year Average Investigation Worker Caseload Annual/Monthly	
County	Current COM	CY05	CY06	CY04	CY05	CY06	CY04/ CY05	CY05/ CY06	CY05 Avg per Yr Yr		C.YU5/C.YU6			
		C	WLA Re	commende	ed Investi	gation Wo	orker-To	- Child Rat	io	12				
Bernalillo	Lisa Madrid- Schleicher	38.0	39.0	5,631	5,048	4,407	-10.4%	-12.7%	132.8	11.1	113.0	9.4	122.9	10.2
Region Totals		38.0	39.0	5,631	5,048	4,407	-10.4%	-12.7%	132.8	11.1	113.0	9.4	122.9	10.2
Totals/Avgs		122.0	133.0	18,655	17,550	15,678	-5.9%	-10.7%	143.9	12.0	117.9	9.8	130.9	10.9

Note: That the Investigation worker case weight report is updated annually at the end of each calendar year.

County	Pre Adopt	Foster Care	Independent Living	Institutional Care	IV E Guardi- anship/Tribal	Residential Treatment Care	Treatment Foster Care	Total in Care
Bernalillo	73	282	39	6	0	7	91	498
Region Totals	73	282	39	6	0	7	91	498
State Totals	205	1515	214	106	194	62	300	2596

Children in Care As of March 31, 2007 with a Current Placement

Pre-Adoption:

Children who are in an Adoptive family home and have an adoptive agreement signed and in effect.

- Foster Care:

Children who are in the custody of the State and reside in an out of home setting. Foster Care may include Family Foster Care, Specialized Foster Care, Emergency Foster Care and Relative Home placements.

Independent Living:

Youth living independently and not residing in a traditional Foster Care placement. These children have a service type of maintenance, and can range from age 16-21. Institutional Care

Institutional Care may include Crisis Shelter, Emergency Shelter and Group Home placements.

- Title IV-E Guardianships:

These children were part of the federally sponsored IV-E demonstration project. On-going Support provided by State General Fund resources. - Title IV-E Tribal:

For Native American children being served by their tribes. The tribes have joint power of agreements with the State. They receive foster care payment.

- Residential Treatment Care

Residential Treatment Care may include RTC JHACO Accredited and Non-Accredited placements.

Treatment Foster Care

Treatment Foster Care serves those children in need of a high level of care to address behavioral health needs.

Provider Payments - 1st Quarter 2007

County	Adoption Pmt	Foster Care Pmt	Independent Living Pmt	Institutional Care Pmt	IV E Guardi- anship/Tribal	Residential Treatment Pmt	Treatment Foster Care Pmt	County Total	Quarterly Total Incidental pay- ments
Bernalillo	\$994,938.41	\$621,129.12	\$71,165.38	\$9,351.74	\$35,229.00	\$10,623.06	\$229,106.94	\$1,971,543.65	\$401,181.37
Region Total	\$994,938.41	\$621,129.12	\$71,165.38	\$9,351.74	\$35,229.00	\$10,623.06	\$229,106.94	\$1,971,543.65	\$401,181.37
State Total	\$4,687,485.34	\$2,220,663.67	\$316,146.71	\$97,727.71	\$291,264.16	\$21,878.62	\$516,073.33	\$8,151,239.54	\$1,204,077.71

Note: Adoption Payment include both pre-adoption and post adoption.